

the play inspection company

Annual Inspection

Mid Suffolk District Council

Ringshall Village Hall

Lower Farm Road, Ringshall, IP14 2JF











Unit 5, Glenmore Business Park, Blackhill Road, Poole, Dorset, BH16 6NL t- 01202 590675 e- info@playinspections.co.uk





Inspection Scope for RPII Inspection Methodology

This document outlines the RPII scope for inspections undertaken by the Inspectors listed as Annual Inspectors on the RPII Register of Inspectors when undertaking Indoor Annual, Outdoor Annual, Outdoor Operational and Outdoor Routine inspections.

Inspections are undertaken with reference to the standards listed in this preamble only; where no date for the standard is given it will be the standard that is current at the time of inspection except where overlap periods are granted by the standards committee when standards are updated. The information contained in reports is provided to assist the owner/operator in fulfilling their responsibilities as detailed in the relevant standard. Other standards referenced within the listed standards do not form part of the inspection, unless they are also explicitly listed here.

The following standards are relevant to all installations of equipment that are publicly accessible to users; this includes public parks, pay and play parks, schools, nurseries, public houses, holiday parks, indoor play centres, farm parks etc. All equipment used or employed in publicly accessible areas should meet with the requirements of the relevant standards (listed below):

BS EN 1176 Parts 1, 2, 3, 4, 5, 6, 10 & 11 Playground equipment intended for permanent installation outdoors & indoors.

BS EN 1176 Part 7 - 'Guidance on Installation, Inspection, Maintenance and Operation' (this document gives guidance to the owners/operators of the facility on the installation, inspection, maintenance and operation of playground equipment, excluding ancillary items).

In the United Kingdom the National Foreword forms an important part to the understanding and implementation of the recommendations set out in this document. It clarifies the application of the document within the UK as best practice guidance, as the document has been used since its initial publication. Therefore, in the UK this standard (BS EN 1176 – Part 7) contains no requirements and needs to be read and implemented as guidance, with the use of the term 'shall' therefore becoming a recommendation, as in the term 'should'.

Domestic play equipment falls outside of the scope of BS EN 1176 and has its own standards (BS EN 71 series – Safety of Toys). Where domestic equipment can be identified this will be acknowledged in the report but any comments concerning compliance will follow the requirements and recommendations of BS EN 1176.

When water play items, including spray parks, are inspected any comments concerning compliance within the inspection will refer to BS EN 176. We have not assessed these against the requirements of BS EN 17232 (Water play equipment and features).

Other equipment that is not clearly identified as unsupervised or domestic (natural play, self-build equipment etc.) will be assessed for compliance with the relevant standard listed below:

BS EN 15312 Free access multi-sports equipment

BS EN 14974 Skateparks

BS EN 16630 Permanently installed outdoor fitness equipment

BS EN 16899 Parkour equipment (plus RPII/API guidance notes)

Annual and Post Installation inspections will take into consideration compliance with these current standards, and defects related to wear and vandalism. Items not listed in the report have not been included in the inspection. The inspection will cover the playground equipment and the active area (that area which is obviously part of the playground), nominally up to three metres around, the fence line if closer, or other areas as agreed.

Operational inspections only take into consideration defects related to cleanliness, equipment ground clearances, ground surface finishes, exposed foundations, sharp edges, missing parts, excessive wear (of moving parts) structural integrity, wear and vandalism.

Routine visual inspections relate only to the most obvious defects such as broken or missing parts, litter, vandalism and issues created by severe weather conditions (the intention is to identify hazards created by storm damage).

All inspections are non-dismantling, non-destructive and do not include any structural, toxicology or impact assessments defined in the standard; however, the inspector will undertake a manual test for stability and if equipment fails under manual load, or any other hazard is identified as an unacceptable risk, the owner/operator will be notified as soon as practicably possible.

The inspector will access all reasonably accessible equipment and will assess all reasonably accessible parts above the standing surface. Where it is not possible to access parts of the equipment without employing an alternative means of access the report will record the action required by the owner/operator to ensure the continued safe use of the equipment.

Ancillary equipment will be assessed using the inspector's knowledge and experience of the standards named in this document. (Note: Ancillary items are not included in the specific equipment-type parts of the EN 1176 series; hence they are not assessed for compliance with EN 1176 series and are subject to a general safety assessment).

The owner/operator is responsible for the overall safety of the equipment and area.

The inspector will not undertake any of the following works unless specifically agreed in writing at the time of order:

Checking the depth and underlying structural integrity of any surface areas and/or carrying out any testing of the impact attenuating properties of any surfaces; the identification of any corrosion, rot or other deterioration in any apparatus or equipment other than by an external inspection; the inspection of any equipment (or part thereof) that is beneath the playing surface (loose-fill materials may be moved to expose foundations); tightening any bolts, hinges or other fixing devices on any apparatus or equipment; assessing or inspecting any electrical installations contained on any site and/or apparatus and/or equipment; assessing or inspecting any water supplies and/or water features and/or any associated computerised systems (including carrying out any programming); where planting or trees are mentioned in the report no assessments of toxicity, suitability or condition are undertaken – the owner/operator should have suitable inspections provided by a competent person.

The owner/operator should have a 'design risk assessment' provided by the manufacturer/designer of the area for the equipment and location in which the facility is installed.

The operator is responsible for managing risks of their provision and is required by law to carry out a 'suitable and sufficient assessment' of the risks associated with a site or activity. This inspection shall be considered as contributing to the operator's discharge of this responsibility.

The details contained within the report are a snapshot of the condition at the time of inspection only and subsequent events may affect the condition of the facility. Suggested remedial actions are based on the knowledge and experience of the inspector and/or that of the inspection company. The owner/operator should always seek the advice of the manufacturer or a competent person when undertaking repairs and/or modifications to equipment.

A full copy of the Play Inspection Company Ltd. Terms & Conditions is available on our website (www.playinspections.co.uk)

The operator is responsible for following the guidance of the relevant standards. The standards give guidance on the installation, inspection, maintenance and operation of the various types of facilities. The inspection guidance is listed in Table 1, with an indication of which parts will be included in an RPII Annual or Post-Installation Inspection. The relevant standards also contain additional parts which the operator should follow.

Inspection recommendations of relevant standards Refer to relevant standards for full text	Annual Main	RPII Annual/ Post Installation Inspection
6.1 d) Overall levels of safety of equipment (see note 1)	~	✓ [1]
6.1 d) Overall levels of safety of foundations (see note 1)	~	V [1]
6.1 d) Overall levels of safety of playing surfaces (see note 2)	~	✓ [2]
6.1 d) Compliance with the relevant parts of the standard and or risk assessment (see note 3)	~	✓ [3]
6.1 d) Effects of weather	~	✓
6.1 d) Presence of rot, decay or corrosion (see note 1)	~	✓ [1]
6.1 d) Assessment of repairs made or added or replaced components (see note 4)	~	✓ [4]
6.1 d) Excavation or dismantling/additional measures	~	×
6.2.1 Assessment of glass reinforced plastics (see note 5)	~	V [5]
6.2.1 Inspection of one post equipment (see note 1)	~	✓ [1]
6.2.4 Undertaking the Operators inspection protocol	✓	×

NB: The clause numbers in table 1 are taken from BS EN 1176 - Part 7:2020. The content is equally applicable to all other relevant standards listed herein. Playgrounds contain a range of equipment from different manufacturers and installed over a number of years; operators should implement any guidance provided by the manufacturer. Item specific detail is not readily available to RPII Playground Inspectors, whose report contributes to the operator's overall Annual Main Inspection as detailed in the relevant standards.

- [1] A manual test only is undertaken for stability. Wear and instability are only detectable where readily apparent without dismantling or destruction and without the use of tools, excavation or specialist equipment. Rot and corrosion are tested or with a hammer and/or steel rod. Decay in timber may exist which can only be found with specialist equipment.
- [2] Only the visible condition and dimensional compliance of surface extent is considered. Neither testing of impact attenuating properties nor measurement of the thickness of bound surfaces are undertaken on RPII annual inspections.
- [3] The inspection assesses compliance where this can be tested on site using manual methods without dismantling, destruction and without the use of tools or specialist equipment.
- [4] The operator should use manufacturer's recommended parts, or equivalent. We are unable to verify if such parts have been used, and any subsequent change in quality or performance.
- [5] Visible glass fibres will be noted in reports. The operator is responsible for repairs or replacement.

Risk Assessment Matrix

			Scores in the report are multiplication factors of Likelihood x Severity						
			Severity>>						
Likelihood	Very High probability, if the situation is not addressed an accident is almost certain.	5	Very High	VL (5)	L (10)	M (15)	H (20)	VH (25)	
	High probability an accident is probable without any added factor.	4	High	VL (4)	L (8)	M (12)	H (16)	H (20)	
	Moderate probability an incident is foreseeable.	3	Moderate	VL (3)	L (6)	L (9)	M (12)	M (15)	
	Some probability, requires a combination of factors to take place.	2	Low	VL (2)	VL (4)	L (6)	L (8)	L (10)	
	No significant probability; lightning strike, freak accident.	1	Very Low	VL (1)	VL (2)	VL (3)	VL (4)	VL (5)	
		•		Very Low	Low	Moderate	High	Very High	
	THE PLAN			1	2	3	4	5	
	NA 9 th Co. The ECLION			No injury likely e.g. damaged or soiled clothing, minor bruising, grazes	Minor injury, laceration or bruising requiring first aid only	Injury requiring medical intervention e.g. cuts requiring stitches	Serious injury including concussions or fracture of long bones	Severe injury involving a potential life changing injury or fatality	
Se						Severity>>			

Note 1: The total risk scores included within our reports are a multipication factor of the calculated Likelihood and Severity of each finding. Both Likelihood and Severity are given a number between 1 - 5 as shown on the matrix above and these two numbers are then multiplied together to give the total risk score that is shown against defects on the report. Total risk scores can be divided in both directions, i.e. a total risk score of 12 could be a Likelihood (3) x Severity (4) or Likelihood (4) x Severity (3).

Note 2: When we inspect we only see a snapshot of the current condition of the equipment. It is the operators responsibility to ensure that there is a continuing level of maintenance to keep the equipment in good working order and the site fit for use.

Equipment has been assessed to the following standards where relevant:

BS EN 1176 Parts 1-11 (Playground equipment and surfacing)

BS EN 14974 (Facilities for users of roller sports equipment)

BS EN 15312 (Free access multi-sports equipment)

BS EN 16899 (Parkour Equipment)

BS EN 16630 (Outdoor Fitness Equipment).



Ringshall Village Hall

Inspection Ref: 2297566 Site Ref: 107669

Inspected: 22-February-2024 - 12:15 by Alan Lingley (RPII Annual Inspector)

Risk Assessment: 8 Low Risk



Location:

The site is located in an area of public open space and is not directly overlooked by any properties in the local community.

Disabled Access:

Some accessible features; an area that presents difficulties to the majority of people with disabilities but in favourable circumstances and certainly in partnership can be accessed.





6 - Low Risk

Item:Fence - Bow TopManufacturer:I.A.E. Fencing

Surface Type: Grass Item Quantity: 1
Equipment Compliance: N/A
Surface Area Compliance: N/A

Total Findings: 2



Finding 1

Cable ties have been used on the item and there are sharp projecting ends - Remove if not required or replace with a more appropriate alternative fixing method if used as a fixing

Finding 2

Shear nuts have not been fully tightened and are still present on fixings - Tighten heads on nuts to shear off and secure



8 - Low Risk

Item:Gate - CombinationManufacturer:I.A.E. FencingSurface Type:Grass

Surface Type: Grass Item Quantity: 1
Equipment Compliance: N/A
Surface Area Compliance: N/A

Total Findings: 2



Finding 1

There is no padlock on the maintenance gate - Provide a padlock to secure the gate

Finding 2

The area around the item has eroded and may become slippery - Reinstate eroded area





4 - Very Low Risk

Item:BenchManufacturer:GlasdonSurface Type:GrassItem Quantity:2Equipment Compliance:N/ASurface Area Compliance:N/A

Total Findings: 1



Finding 1

This item is satisfactory - no work required -



6 - Low Risk

Item:Gate - Self ClosingManufacturer:I.A.E. FencingSurface Type:Grass

Item Quantity: 1
Equipment Compliance: N/A
Surface Area Compliance: N/A

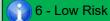
Total Findings: 1



Finding 1

The area around the item has eroded and may become slippery - Reinstate eroded area





Item:RoundaboutManufacturer:Kompan LtdSurface Type:Grass Matrix Tiles

Item Quantity:1Equipment Compliance:YesSurface Area Compliance:Yes

Total Findings: 1



Finding 1

There is weed / vegetation growth on, between, or around the edges of the surfacing - Remove weed / vegetation growth

8 - Low Risk

Item: Stepping Posts Timber

Manufacturer:Kompan LtdSurface Type:Grass Matrix Tiles

Item Quantity:1Equipment Compliance:YesSurface Area Compliance:Yes

Total Findings: 1



Finding 1

There are splits running through the timber that cross through or near fixing points and may cause instability in the future - Monitor stability of fixings





4 - Very Low Risk

See Saw Item: Manufacturer: Kompan Ltd Surface Type: **Grass Matrix Tiles**

Item Quantity: 1 **Equipment Compliance:** Yes Surface Area Compliance: Yes

Total Findings: 1



Finding 1

This item is satisfactory - no work required -



4 - Very Low Risk

Spring Ladybird Item: Kompan Ltd Manufacturer: **Grass Matrix Tiles Surface Type:**

Item Quantity: Equipment Compliance: Yes Surface Area Compliance: Yes

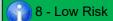
Total Findings: 1



Finding 1

This item is satisfactory - no work required -





Item: Sign

Manufacturer: Not Identified

Surface Type: N/A
Item Quantity: 1
Equipment Compliance: N/A
Surface Area Compliance: N/A

Total Findings: 1



Finding 1

There are projecting bolt thread(s) present - Remove excess thread length and deburr or provide cap

6 - Low Risk

Item:3 Bay SwingManufacturer:Kompan LtdSurface Type:Grass Matrix Tiles

Item Quantity:1Equipment Compliance:YesSurface Area Compliance:Yes

Total Findings: 1



Finding 1

This item is satisfactory - no work required -





6 - Low Risk

Item: Multi Play (Junior) Manufacturer: Kompan Ltd **Grass Matrix Tiles Surface Type:**

Item Quantity: 1 **Equipment Compliance:** Yes Surface Area Compliance: Yes

Total Findings: 2



Finding 1

The slide is predominately south facing and will catch the majority of the sun's heat during the day. Slide surfaces can item - Replace missing or damaged bolt cap covers become very warm during periods of sustained sunny weather - Monitor - No remedial work recommended

There is/are bolt cap covers missing or damaged on the



8 - Low Risk

Goalmouth and Basketball Post Item:

Manufacturer: Not Identified

Surface Type: Grass **Item Quantity: Equipment Compliance:** No Surface Area Compliance: N/A

7 **Total Findings:**



Finding 1

The surface has eroded in some areas and may be slippery in wet conditions - Reinstate the surface

Finding 3

Cable ties have been used on the item and there are sharp projecting ends - Remove if not required or replace with a more appropriate alternative fixing method if used as a fixing

Finding 5

The weld(s) on this item have failed - Repair item

Finding 7

The item is slightly loose in its foundations - Monitor for any further deterioration and repair as required

Finding 2

Finding 2

There is some damage to the nets - Repair or replace as required

Finding 4

The item fails to meet the requirements of BS EN 15312 4.4.2.1 head and neck entrapment in the frame - Monitor -No remedial work recommended


Finding 6

There are projecting bolt thread(s) present - Remove excess thread length and deburr or provide cap





Findings information



Fences - Fence - Bow Top Item:

Manufacturer: I.A.E. Fencing Risk Level: L - Low Risk Surface: Grass



Finding: Cable ties have been used on the item and there are sharp projecting ends



Action: Remove if not required or replace with a more appropriate alternative fixing method if used as a fixing

4 - Very Low Risk (Finding 2)

Fences - Fence - Bow Top Item:

Manufacturer: I.A.E. Fencing

Risk Level: V - Very Low Risk

Surface: Grass



Finding: Shear nuts have not been fully tightened and are still present on fixings

Action: Tighten heads on nuts to shear off and secure

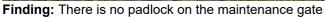






Item:Gates - Gate - CombinationRisk Level:L - Low RiskManufacturer:I.A.E. FencingSurface:Grass







Action: Provide a padlock to secure the gate

8 - Low Risk (Finding 2)

Item:Gates - Gate - CombinationRisk Level:L - Low RiskManufacturer:I.A.E. FencingSurface:Grass



Finding: The area around the item has eroded and may become slippery



Action: Reinstate eroded area

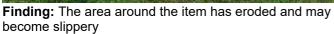






Item:Gates - Gate - Self ClosingRisk Level:L - Low RiskManufacturer:I.A.E. FencingSurface:Grass







Action: Reinstate eroded area

6 - Low Risk (Finding 1)

Item:Rotor Play - RoundaboutRisk Level:L - Low RiskManufacturer:Kompan LtdSurface:Grass Matrix Tiles





Finding: There is weed / vegetation growth on, between, or **Action:** Remove weed / vegetation growth around the edges of the surfacing







Item: Activity Equipment - Stepping Posts

Timber

Manufacturer: Kompan Ltd

Risk Level: L - Low Risk

Surface:





Grass Matrix Tiles



Finding: There are splits running through the timber that cross through or near fixing points and may cause instability in the future

Action: Monitor stability of fixings







8 - Low Risk (Finding 1)

Item:Ancillary Items - SignRisk Level:L - Low RiskManufacturer:Not IdentifiedSurface:N/A



Finding: There are projecting bolt thread(s) present



Action: Remove excess thread length and deburr or provide cap

•

6 - Low Risk (Finding 1)

Item:Activity Equipment - Multi Play (Junior)Risk Level:L - Low RiskManufacturer:Kompan LtdSurface:Grass Matrix Tiles



Finding: The slide is predominately south facing and will catch the majority of the sun's heat during the day. Slide surfaces can become very warm during periods of sustained sunny weather



Action: Monitor - No remedial work recommended







6 - Low Risk (Finding 2)

Activity Equipment - Multi Play (Junior) Risk Level: L - Low Risk Item: Kompan Ltd Surface: **Grass Matrix Tiles** Manufacturer:





Finding: There is/are bolt cap covers missing or damaged Action: Replace missing or damaged bolt cap covers on the item

6 - Low Risk (Finding 1)

Multi Use Games Area - Goalmouth and Item: Risk Level: L - Low Risk **Basketball Post**

Manufacturer: Not Identified Surface: Grass



Finding: The surface has eroded in some areas and may be Action: Reinstate the surface slippery in wet conditions







Multi Use Games Area - Goalmouth and

Basketball Post
Manufacturer: Not Identified

Risk Level: L - Low Risk

Surface: Grass







Finding: There is some damage to the nets

Action: Repair or replace as required







6 - Low Risk (Finding 3)

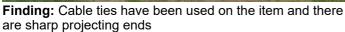
Item:

Multi Use Games Area - Goalmouth and Basketball Post

Risk Level: L - Low Risk

Manufacturer: Not Identified Surface: Grass







Action: Remove if not required or replace with a more appropriate alternative fixing method if used as a fixing

9

5 - Very Low Risk (Finding 4)

Item:

Multi Use Games Area - Goalmouth and
Basketball Post

N - Very Low Risk

Manufacturer: Not Identified Surface: Grass



Finding: The item fails to meet the requirements of BS EN 15312 4.4.2.1 head and neck entrapment in the frame



Action: Monitor - No remedial work recommended







Item:

Multi Use Games Area - Goalmouth and
Basketball Post

Manufacturer: Not Identified

Risk Level: L - Low Risk

Surface: Grass







Finding: The weld(s) on this item have failed

Action: Repair item





1

8 - Low Risk (Finding 6)

Item:

Multi Use Games Area - Goalmouth and Basketball Post

Risk Level: L - Low Risk

Manufacturer: Not Identified Surface: Grass





Finding: There are projecting bolt thread(s) present

Action: Remove excess thread length and deburr or provide cap

4

6 - Low Risk (Finding 7)

Item:

Multi Use Games Area - Goalmouth and Basketball Post

Risk Level: L - Low Risk

Manufacturer: Not Identified Surface: Grass



Finding: The item is slightly loose in its foundations



Action: Monitor for any further deterioration and repair as required