

# the play inspection company

# **Post Installation Report**

**Ringshall Parish Council** 

Ringshall Village Hall

Lower Farm Road, Ringshall, Stowmarket, Suffolk, IP14 3JB





Unit 5, Glenmore Business Park, Blackhill Road, Poole, Dorset, BH16 6NL t- 01202 590675 e- info@playinspections.co.uk

www. playinspections .co.uk







### Inspection Scope for RPII Inspection Methodology

This document outlines the RPII scope for inspections undertaken by the Inspectors listed as Annual Inspectors on the RPII Register of Inspectors when undertaking Indoor Annual, Outdoor Annual, Outdoor Operational and Outdoor Routine inspections.

Inspections are undertaken with reference to the standards listed in this preamble only; where no date for the standard is given it will be the standard that is current at the time of inspection except where overlap periods are granted by the standards committee when standards are updated. The information contained in reports is provided to assist the owner/operator in fulfilling their responsibilities as detailed in the relevant standard. Other standards referenced within the listed standards do not form part of the inspection, unless they are also explicitly listed here.

The following standards are relevant to all installations of equipment that are publicly accessible to users; this includes public parks, pay and play parks, schools, nurseries, public houses, holiday parks, indoor play centres, farm parks etc. All equipment used or employed in publicly accessible areas should meet with the requirements of the relevant standards (listed below):

BS EN 1176 Parts 1, 2, 3, 4, 5, 6, 10 & 11 Playground equipment intended for permanent installation outdoors & indoors.

BS EN 1176 Part 7 - 'Guidance on Installation, Inspection, Maintenance and Operation' (this document gives guidance to the owners/operators of the facility on the installation, inspection, maintenance and operation of playground equipment, excluding ancillary items).

In the United Kingdom the National Foreword forms an important part to the understanding and implementation of the recommendations set out in this document. It clarifies the application of the document within the UK as best practice guidance, as the document has been used since its initial publication. Therefore, in the UK this standard (BS EN 1176 – Part 7) contains no requirements and needs to be read and implemented as guidance, with the use of the term 'shall' therefore becoming a recommendation, as in the term 'should'.

Domestic play equipment falls outside of the scope of BS EN 1176 and has its own standards (BS EN 71 series – Safety of Toys). Where domestic equipment can be identified this will be acknowledged in the report but any comments concerning compliance will follow the requirements and recommendations of BS EN 1176.

When water play items, including spray parks, are inspected any comments concerning compliance within the inspection will refer to BS EN 1176. We have not assessed these against the requirements of BS EN 17232 (Water play equipment and features).

Other equipment that is not clearly identified as unsupervised or domestic (natural play, self-build equipment etc.) will be assessed for compliance with the relevant standard listed below:

- BS EN 15312 Free access multi-sports equipment
- BS EN 14974 Skateparks
- BS EN 16630 Permanently installed outdoor fitness equipment
- BS EN 16899 Parkour equipment (plus RPII/API guidance notes)

Annual and Post Installation inspections will take into consideration compliance with these current standards, and defects related to wear and vandalism. Items not listed in the report have not been included in the inspection. The inspection will cover the playground equipment and the active area (that area which is obviously part of the playground), nominally up to three metres around, the fence line if closer, or other areas as agreed.

Operational inspections only take into consideration defects related to cleanliness, equipment ground clearances, ground surface finishes, exposed foundations, sharp edges, missing parts, excessive wear (of moving parts) structural integrity, wear and vandalism.

Routine visual inspections relate only to the most obvious defects such as broken or missing parts, litter, vandalism and issues created by severe weather conditions (the intention is to identify hazards created by storm damage).

All inspections are non-dismantling, non-destructive and do not include any structural, toxicology or impact assessments defined in the standard; however, the inspector will undertake a manual test for stability and if equipment fails under manual load, or any other hazard is identified as an unacceptable risk, the owner/operator will be notified as soon as practicably possible.

The inspector will access all reasonably accessible equipment and will assess all reasonably accessible parts above the standing surface. Where it is not possible to access parts of the equipment without employing an alternative means of access the report will record the action required by the owner/operator to ensure the continued safe use of the equipment.

Ancillary equipment will be assessed using the inspector's knowledge and experience of the standards named in this document. (Note: Ancillary items are not included in the specific equipment-type parts of the EN 1176 series; hence they are not assessed for compliance with EN 1176 series and are subject to a general safety assessment).

The owner/operator is responsible for the overall safety of the equipment and area.

The inspector will not undertake any of the following works unless specifically agreed in writing at the time of order:

Checking the depth and underlying structural integrity of any surface areas and/or carrying out any testing of the impact attenuating properties of any surfaces; the identification of any corrosion, rot or other deterioration in any apparatus or equipment other than by an external inspection; the inspection of any equipment (or part thereof) that is beneath the playing surface (loose-fill materials may be moved to expose foundations); tightening any bolts, hinges or other fixing devices on any apparatus or equipment; assessing or inspecting any electrical installations contained on any site and/or apparatus and/or equipment; assessing or inspecting any water supplies and/or water features and/or any associated computerised systems (including carrying out any programming); where planting or trees are mentioned in the report no assessments of toxicity, suitability or condition are undertaken – the owner/operator should have suitable inspections provided by a competent person.

The owner/operator should have a 'design risk assessment' provided by the manufacturer/designer of the area for the equipment and location in which the facility is installed.

The operator is responsible for managing risks of their provision and is required by law to carry out a 'suitable and sufficient assessment' of the risks associated with a site or activity. This inspection shall be considered as contributing to the operator's discharge of this responsibility.

The details contained within the report are a snapshot of the condition at the time of inspection only and subsequent events may affect the condition of the facility. Suggested remedial actions are based on the knowledge and experience of the inspector and/or that of the inspection company. The owner/operator should always seek the advice of the manufacturer or a competent person when undertaking repairs and/or modifications to equipment.

A full copy of the Play Inspection Company Ltd. Terms & Conditions is available on our website (www.playinspections.co.uk)

The operator is responsible for following the guidance of the relevant standards. The standards give guidance on the installation, inspection, maintenance and operation of the various types of facilities. The inspection guidance is listed in Table 1, with an indication of which parts will be included in an RPII Annual or Post-Installation Inspection. The relevant standards also contain additional parts which the operator should follow.

Inspection recommendations of relevant standards Refer to relevant standards for full text	Annual Main	RPII Annual/ Post Installation Inspection
6.1 d) Overall levels of safety of equipment (see note 1)	$\checkmark$	✓ [1]
6.1 d) Overall levels of safety of foundations (see note 1)	$\checkmark$	<b>V</b> [1]
6.1 d) Overall levels of safety of playing surfaces (see note 2)	$\checkmark$	✓ [2]
6.1 d) Compliance with the relevant parts of the standard and or risk assessment (see note 3)	<b>~</b>	<b>V</b> [3]
6.1 d) Effects of weather	$\checkmark$	<ul> <li></li> </ul>
6.1 d) Presence of rot, decay or corrosion (see note 1)	$\checkmark$	<b>V</b> [1]
6.1 d) Assessment of repairs made or added or replaced components (see note 4)	$\checkmark$	[4]
6.1 d) Excavation or dismantling/additional measures	$\checkmark$	×
6.2.1 Assessment of glass reinforced plastics (see note 5)	$\checkmark$	<b>V</b> [5]
6.2.1 Inspection of one post equipment (see note 1)	$\checkmark$	✓ [1]
6.2.4 Undertaking the Operators inspection protocol	$\checkmark$	×

NB: The clause numbers in table 1 are taken from BS EN 1176 - Part 7:2020. The content is equally applicable to all other relevant standards listed herein. Playgrounds contain a range of equipment from different manufacturers and installed over a number of years; operators should implement any guidance provided by the manufacturer. Item specific detail is not readily available to RPII Playground Inspectors, whose report contributes to the operator's overall Annual Main Inspection as detailed in the relevant standards.

[1] A manual test only is undertaken for stability. Wear and instability are only detectable where readily apparent without dismantling or destruction and without the use of tools, excavation or specialist equipment. Rot and corrosion are tested or with a hammer and/or steel rod. Decay in timber may exist which can only be found with specialist equipment.

[2] Only the visible condition and dimensional compliance of surface extent is considered. Neither testing of impact attenuating properties nor measurement of the thickness of bound surfaces are undertaken on RPII annual inspections.

[3] The inspection assesses compliance where this can be tested on site using manual methods without dismantling, destruction and without the use of tools or specialist equipment.

[4] The operator should use manufacturer's recommended parts, or equivalent. We are unable to verify if such parts have been used, and any subsequent change in quality or performance.

[5] Visible glass fibres will be noted in reports. The operator is responsible for repairs or replacement.

© The Play Inspection Company & the Register of Play Inspectors International 15th September 2021

### **Risk Assessment Matrix**

			Scores in the report are multiplication factors of Likelihood x Severity					
	1	r —			Sev	erity>>		
	Very High probability, if the situation is not addressed an accident is almost certain.	5	Very High	VL (5)	L (10)	M (15)	H (20)	VH (25)
	High probability an accident is probable without any added factor.	4	High	VL (4)	L (8)	M (12)	H (16)	H (20)
Likelihood	Moderate probability an incident is foreseeable.	3	Moderate	VL (3)	L (6)	L (9)	M (12)	M (15)
	Some probability, requires a combination of factors to take place.	2	Low	VL (2)	VL (4)	L (6)	L (8)	L (10)
	No significant probability; lightning strike, freak accident.	1	Very Low	VL (1)	VL (2)	VL (3)	VL (4)	VL (5)
			I	Very Low	Low	Moderate	High	Very High
	THE PLAN			1	2	3	4	5
No injury likely e.g. damaged or soiled clothing, minor bruising, grazes     Minor injury, laceration or bruising aid only     Injury requiring medical intervention e.g. cuts requiring stitches     Serious injury including concussions or fracture of long bones     Severe injury involving a potential life changing injury or fatality								
Severity>>								
Note 1: The total risk scores included within our reports are a multiplication factor of the calculated Likelihood and Severity of each finding. Both Likelihood and Severity are given a number between 1 - 5 as shown on the matrix above and these two numbers are then multiplied together to give the total risk score that is shown against defects on the report. Total risk scores can be divided in both directions, i.e. a total risk score of 12 could be a Likelihood (3) x Severity (4) or Likelihood (4) x Severity (3).								

Note 2: When we inspect we only see a snapshot of the current condition of the equipment. It is the operators responsibility to ensure that there is a continuing level of maintenance to keep the equipment in good working order and the site fit for use.

### Equipment has been assessed to the following standards where relevant:

BS EN 1176 Parts 1-11 (Playground equipment and surfacing)

BS EN 14974 (Facilities for users of roller sports equipment)

BS EN 15312 (Free access multi-sports equipment)

BS EN 16899 (Parkour Equipment)

BS EN 16630 (Outdoor Fitness Equipment).



# Ringshall Village Hall

Inspection Ref: 1901313

Site Ref: 94139

Inspected: 20-December-2022 - 10:52 by Alan Lingley RPII Annual Inspector

Risk Assessment: 8 Low Risk



### Location:

The site is partially overlooked by properties in the local community **Disabled Access:** 

Some accessible features; an area that presents difficulties to the majority of people with disabilities but in favourable circumstances and certainly in partnership can be accessed.



Item:	Site General	. No market
Manufacturer:	Not Applicable	
Surface Type:	N/A	
Item Quantity:	1	
Equipment Compliance:	N/A	
Surface Area Compliance:	N/A	
Total Findings:	2	
Finding 1		Finding 2
the site address, contact info	age, with information including ormation for maintenance issues ils are provided for the facility -	NOTE: The landscaping was incomplete at the time of inspection - Complete the landscaping

6 - Low Risk		
Item:	Gate - Combination	
Manufacturer:	I.A.E. Fencing	
Surface Type:	Grass	
Item Quantity:	1	
Equipment Compliance:	N/A	
Surface Area Compliance:	N/A	
Total Findings:	3	
Finding 1		Finding 2
A number of fixing(s) have w fixings	orked loose - Secure all loose	The gate/s was / were locked or secured at the time of the inspection and a full inspection could not be undertaken - Complete inspection of gate/s when re-opened
Finding 3		]
There is no padlock on the n padlock to secure the gate	naintenance gate - Provide a	-



8 - Low Risk		
Item:	Fence - Bow Top	
Manufacturer:	Not Identified	
Surface Type:	Grass	
Item Quantity:	1	
Equipment Compliance:	N/A	
Surface Area Compliance:	N/A	
Total Findings:	4	
Finding 1		Finding 2
There is some damage to the contractor	e fence sections - Refer to the	Shear nuts have not been fully tightened and are still present on fixings - Tighten heads on nuts to shear off and secure
Finding 3		Finding 4
Supports are still present - R	emove	The paintwork is worn - Refer to the contractor

Item:	Roundabout	
Manufacturer:	Kompan Ltd	
Surface Type:	Grass Matrix Tiles	
Item Quantity:	1	
Equipment Compliance:	Yes	
Surface Area Compliance:	Yes	
Total Findings:	1	
Finding 1		



### A - Very Low Risk

Item:	Gate - Self Closing
Manufacturer:	I.A.E. Fencing
Surface Type:	Grass
Item Quantity:	1
Equipment Compliance:	N/A
Surface Area Compliance:	N/A

**Total Findings:** 



### Finding 1

This item is satisfactory - no work required -

1

### 6 - Low Risk

Item:	Multi Play (Junior)	A
Manufacturer:	Kompan Ltd	
Surface Type:	Grass Matrix Tiles	
Item Quantity:	1	
Equipment Compliance:	Yes	
Surface Area Compliance:	Yes	
Total Findings:	5	
Finding 1		Finding 2
There are two bolt cap cover item - Replace missing or da	rs missing or damaged on the amaged bolt cap covers	There are ten bolt cap covers missing or damaged on the climber - Replace missing or damaged bolt cap covers
Finding 3		Finding 4
There is/are bolt cap covers missing or damaged on the slide starting section - Replace missing or damaged bolt cap covers		The slide is predominately south facing and will catch the majority of the sun's heat during the day. Slide surfaces can become very warm during periods of sustained sunny weather - Monitor - No remedial work recommended

### Finding 5

A connection cover is unsecured on the bridge - Secure



### 4 - Very Low Risk

Item:	Spring Ladybird
Manufacturer:	Kompan Ltd
Surface Type:	Mixed Surface
Item Quantity:	1
Equipment Compliance:	Yes
Surface Area Compliance:	Yes

1

**Total Findings:** 

### Finding 1

This item is satisfactory - no work required -

### 4 - Very Low Risk

This item is satisfactory - no work required -



### 4 - Very Low Risk

Item:	Stepping Posts Timber	
Manufacturer:	Kompan Ltd	
Surface Type:	Mixed Surface	
Item Quantity:	1	
Equipment Compliance:	Yes	
Surface Area Compliance:	Yes	
Total Findings:	1	

### Finding 1

This item is satisfactory - no work required -

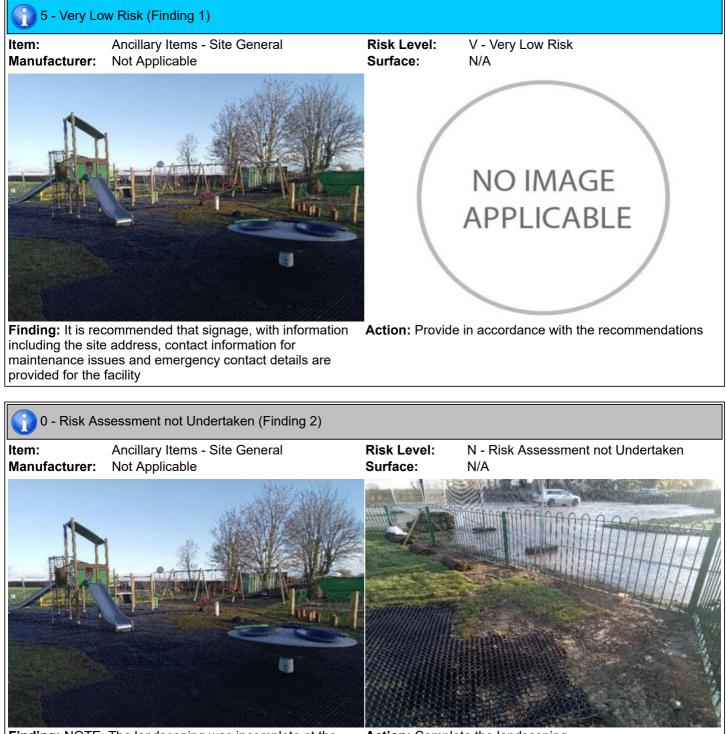
### 4 - Very Low Risk

Item:	3 Bay Swing	
Manufacturer:	Kompan Ltd	
Surface Type:	Grass Matrix Tiles	ATT STITLE AND
Item Quantity:	1	
Equipment Compliance:	Yes	
Surface Area Compliance:	Yes	
Total Findings:	1	
Finding 1		

This item is satisfactory - no work required -



## **Findings information**



**Finding:** NOTE: The landscaping was incomplete at the time of inspection

Action: Complete the landscaping





Finding: The gate/s was / were locked or secured at the time of the inspection and a full inspection could not be undertaken





Finding: There is no padlock on the maintenance gate

Action: Provide a padlock to secure the gate









**Finding:** Shear nuts have not been fully tightened and are still present on fixings

Action: Tighten heads on nuts to shear off and secure

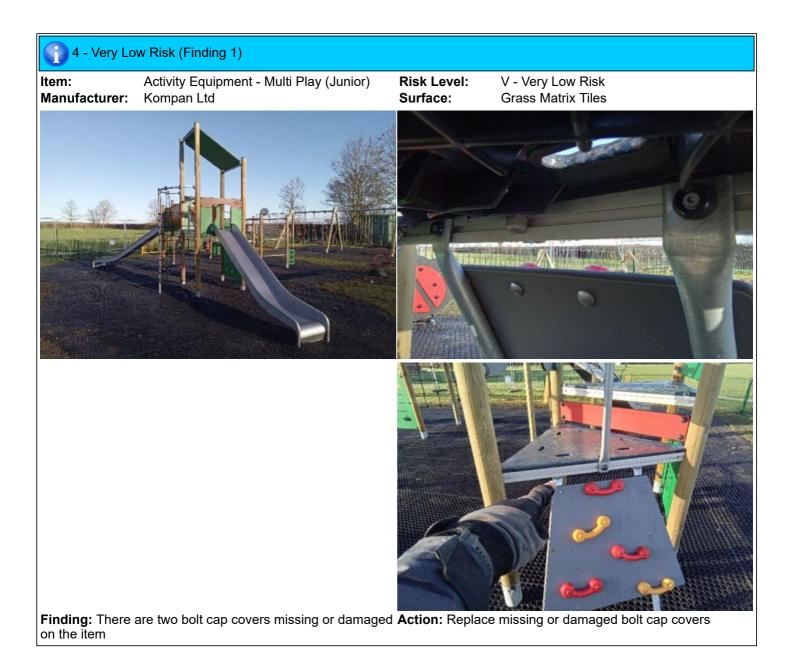




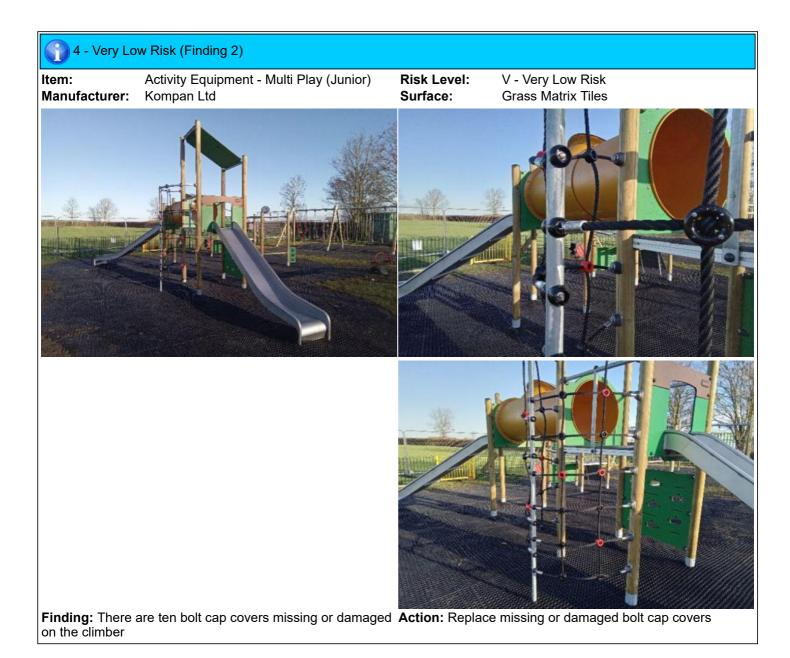














# 4 - Very Low Risk (Finding 3) V - Very Low Risk Activity Equipment - Multi Play (Junior) Risk Level: Item: Kompan Ltd Surface: Grass Matrix Tiles Manufacturer: **Finding:** There is/are bolt cap covers missing or damaged Action: Replace missing or damaged bolt cap covers on the slide starting section 6 - Low Risk (Finding 4) Item: Activity Equipment - Multi Play (Junior) Risk Level: L - Low Risk Manufacturer: Kompan Ltd Grass Matrix Tiles Surface:

**Finding:** The slide is predominately south facing and will catch the majority of the sun's heat during the day. Slide surfaces can become very warm during periods of sustained sunny weather

Action: Monitor - No remedial work recommended



# Finding: A connection cover is unsecured on the bridge Risk Level: L - Low Risk Risk Level: L - Low Risk Surface: Grass Matrix Tiles

Post Installation Report for Ringshall Parish Council at Ringshall Village Hall Lower Farm Road, Stowmarket, Suffolk, IP14 3JB Inspected on the 20-December-2022 - 10:52